

# 48" SEALED BRASS BURNER GRAND CHEF DUAL FUEL RANGE

MORE SPACE? MORE POSSIBILITIES.

Dial in the details with next-level control. The Grand Chef Dual Fuel Range is the ultimate choice for those who demand nothing but the best. Experience the full advantages of the Grand Chef All Gas Range, enhanced by the precision of electric convection cooking.

### 48" SEALED BURNER RANGETOP FEATURES

- Up to eight Accu-Heat<sup>™</sup> sealed brass burners rated at 19,000 BTUs each, creates powerfully consistent heat
- All burners turn down to a true simmer
- · Porcelain-coated cast iron grates
- · Optional wok available
- · All griddle and BBQ grills come with stainless steel covers

### 48" GRAND CHEE DUAL FUEL OVEN FEATURES

- · Five rack positions
- · Dual 40 Watt oven lights
- · Broil Pan included
- Black porcelain with Titanium speck oven interiors
- 1-1/4" diameter professional-style handles
- Extra-large viewing windows with embossed design
- Heavy-duty oven door hinges
- · Height and leveling adjustability
- · Large oven: 5.4 cu. ft. cavity.
- · Companion oven: 2.4 cu. ft.
- · BAKE, BROIL, ROAST, DELICATE BAKE, PERFECT CONVECTION & MOIST COOKING
- SELF-CLEAN
- Precision MEAT PROBE for perfect temperature cooking
- Tru-Temp<sup>™</sup> convection fan cooking for BAKE, BROIL, ROAST, in large oven, BAKE only in companion oven
- · Hidden Bake Element under glass for easy clean up
- Dual air-flow convection
- · TIMED COOK Set the over to turn itself off
- DELAY COOK Start the oven cooking at a set time
- Three EZ-Glide<sup>™</sup> oven racks
- CLOCK and SABBATH mode






### GRAND CHEF DUAL FUEL FEATURES



SEALED BRASS BURNER All new sealed brass burner.



INFRA-BROIL™

Our 18.000 BTU Grand Chef Infra-Broil™ grills, toasts, broils, browns, melts, and roasts.



MOIST-COOK™

Capital's exclusive Moist-Cook™ keeps flavors and juices in your food and not in the air by introducing more humidity into the oven cavity.



ROTOMATIC™ ROTISSERIE

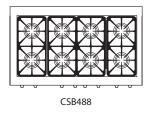
Capital's patented in-oven motorized rotisserie system allows you to cook delicious self-basted roasts and poultry in your kitchen year-round.

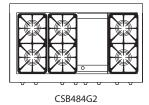


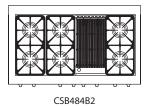
## 48" SEALED BRASS BURNER GRAND CHEF DUAL FUEL RANGE

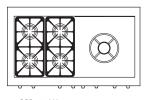
MORE SPACE? MORE POSSIBILITIES.

#### SEALED BURNER RANGE CONFIGURATIONS

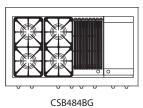


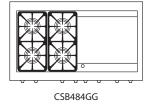


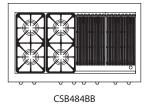


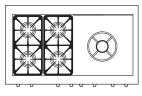


CSB484W (Sealed Wok Burner)









CSB484CW (Open Wok Burner)

Capital Cooking offers customized placements of your burners, griddle, BBQ grill, or power wok. Ask your Capital dealer for details.

### COLOR AND FINISH OPTIONS

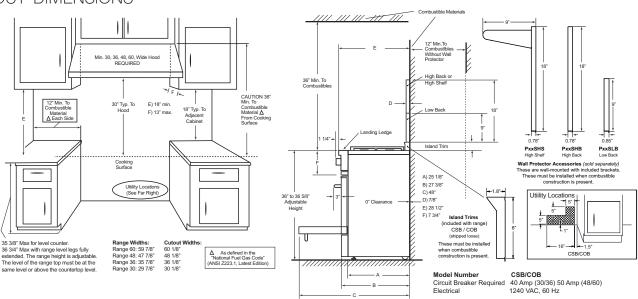
All indoor appliances from Capital Cooking are available in a timeless stainless steel, 10 standard colors, as well as 206 custom RAL colors. Four modern handle and knob finish options are also available.





- 1. Brass Polished
- 2. Chrome Polished
- 3. Brass Satin
- 4. Chrome Satin

#### CUTOUT DIMENSIONS



GAS REQUIREMENTS: 1/2" NPT gas connection. Minimum gas supply is 7" water column for natural gas and 11" for propane. Operating pressure at the manifold is 5" water column for natural gas and 10" for propane. All units include a gas regulator. The installer must provide a shut-off valve at the rear of the appliance with easy access to shut off the gas for service. High-altitude kits and gas conversion kits are available through the Capital parts department.

