## 30" Gas Slide-in Range

100 Series - Stainless Steel HGF1050MUC





**HGF1050MUC** Stainless Steel

Experience culinary precision with the NEW Bosch 100 Series gas slide-in range which delivers cutting-edge performance and timeless design for any budget, all with Bosch quality.

## **Features & Benefits**

Rapid pre-heat reaches 350°F in just 5 minutes to speed up dinner prep.

All-in-One Range delivers all the cooking versatility without the countertop clutter: Air Fry, Quick Meal, Bake, Broil, Pizza Oven, Convection Bake, Convection Roast, Dough Proof, Keep Warm.

Powerful center oval burner is ideal for large pans and griddles.

Steam-assist cleaning cycle for quick upkeep, and self-clean cycles for deep cleaning.

Easy installation: the slidein design replaces existing range cutouts and slides back against the wall for a finished look.

Sleek backlit user interface wakes up when prompted.

<b>General Properties</b>	
Cooking modes	Air Fry, Bake, Broil, Convection Bake, Convection Broil, Pizza, Proof, Quick Meal, Keep Warm
Cleaning type	Self-clean (2h, 3h, 5h) & Steam-assist clean
Type of grate	Cast iron
Interior light	1
Kitchen timer	Yes
Drawer type	Storage
Sealed burners	Yes
Oven Performance	
Bake / broil burner power BTU	18,000 / 13,000 BTU
Burner Performance	
Total cooktop burners	5
Total cooktop (NG / LP) BTU	47,200 / 47,200
Power of front left burner (NG / LP) BTU	16,000 / 16,000
Power of back left burner (NG / LP) BTU	5,000 / 5,000
Power of center burner (NG / LP) BTU	9,200 / 9,200
Power of back right burner (NG / LP) BTU	5,000 / 5,000
Power of front right burner (NG / LP) BTU	12,000 / 12,000

Circuit breaker	15 A
Volts	120 V
Frequency	60 Hz
Plug type	US 3-prong
Cord length	59"
Energy source	Gas
Gas type	Natural gas 15 mbar (USA)
Alternative gas type	LP 27.5 mbar (USA)
Dimensions & Weight	
Overall appliance dimensions (HxWxD)	36"-38" x 29 7/8" x 26 1/2" w/o handle
Required cutout size (HxWxD)	36" x 30" x 25"
Adjustable range height	3/4"
Oven cavity size	5.8 cu. ft.
Overall oven interior dimensions (HxWxD)	24 3/16" x 21 1/8" x 19 13/16"
Usable oven interior dimensions (HxWxD)	23 5/8" x 20 3/16" x 18 3/8"
Net weight	176 lbs
Accessories – Included	
Use and care manual, installation guide,	

2 standard racks, anti-tip protection kit

**Technical Details** 







Accessories: To purchase Bosch accessories, cleaners & parts please visit www.bosch-home.com/us/store or call 1-800-944-2904 (Mon to Fri 5 am to 6 pm PST, Sat 6 am to 3 pm PST).

Notes: All height, width and depth dimensions are shown in inches. BSH reserves the absolute and unrestricted right to change product materials and specifications, at any time, without notice. Consult the product's installation instructions for final dimensional data and other details prior to making cutout.

Warranties: Please see Use & Care manual or Bosch website for statement of limited warranty.

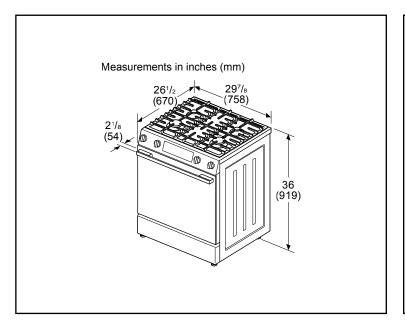
<sup>†</sup> To be fully ADA compliant, these units must be installed according to ADA guidelines. Please check current ADA requirements for guidance on installation.

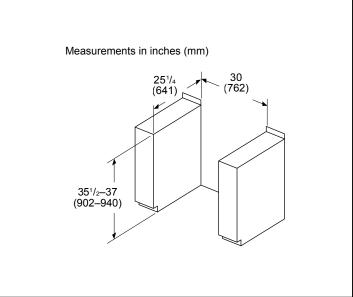
## 30" Gas Slide-in Range

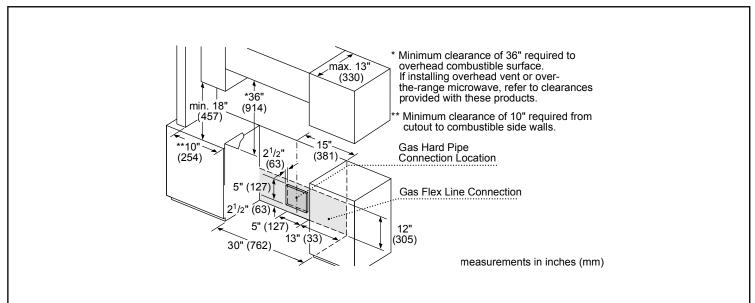
100 Series - Stainless Steel HGF1050MUC



## **Installation Details**







Accessories: To purchase Bosch accessories, cleaners & parts please visit www.bosch-home.com/us/store or call 1-800-944-2904 (Mon to Fri 5 am to 6 pm PST, Sat 6 am to 3 pm PST).

Notes: All height, width and depth dimensions are shown in inches. BSH reserves the absolute and unrestricted right to change product materials and specifications, at any time, without notice. Consult the product's installation instructions for final dimensional data and other details prior to making cutout.

Warranties: Please see Use & Care manual or Bosch website for statement of limited warranty.