

# **CREATE A 5-STAR MEAL** WITHOUT LEAVING HOME.



# YOUR INDOOR KITCHEN WILL WONDER WHERE YOU'VE BEEN. DON'T WORRY, WE WON'T TELL.

Napoleon takes the art of grilling to a higher level. Every feature, every material, is engineered to give the ultimate performance - so you can create unforgettable meals and memorable moments. And just like you, we're not some rookie behind the grill. Napoleon is a family-owned company with over 20 passionate years of grill-making experience. Every great meal starts with the best ingredients. Start yours with the best grill out there: Napoleon.

#### TABLE OF CONTENTS

#### Choose your Grill:

Prestige PRO <sup>®</sup> and Prestige <sup>®</sup>	4 - 7
700 & 500 Series	8 - 11
Built-In Burners	12 - 13

#### **Building Your Outdoor Kitchen:**

Built-In Components	14 - 15
Oasis" Modular Islands - Choosing Your Configuration	16 - 17
Oasis <sup>®</sup> Modular Island Components	18
Oasis Modular Island - Installation and Specifications	19

#### Cooking with your Oasis / Built-In:

Essential Accessories	20 - 21
Specifications	22 - 23



# PRESTIGE PRO<sup>®</sup> BUILT-INS

**PRESTIGE PRO**<sup>®</sup> Series Built-In Grills feature stainless steel construction and chrome accents for durable luxury.






Proximity light included on PRO models only

LED Spectrum NIGHT LIGHT Instant JETFIRE Ignition Control Knobs with SafetyGlow Easy to use ignition system The control knobs with SafetyGlow turn to red when a gas burner individually for quick burner is in use

shoots a jet flame to light each start-ups



Infrared SIZZLE ZONE Bottom Burners (BIPRO825RBI) Produce intense heat for even searing and perfect grill marks



Rear Infrared

and four forks

Rotisserie Burner

Is perfect for creating meals

with the included rotisserie kit

9.5 mm Stainless Steel Iconic WAVE<sup>®</sup> Cooking Grids Contour design and construction The dual-level set up creates ensures consistent cooking

Dual-Level Stainless Steel Sear Plates even heat distribution and protects the burners




with a dedicated gas tube burner night-time grilling (BIPRO825RBI & BIPRO665RB)



Interior Grill Lights Chip Smoker TrayInterior halogen lights illuminateThe smoker tray pulls out and is litthe cooking surface for

# **PRESTIGE PRO**<sup>TM</sup> **AND PRESTIGE**<sup>TM</sup> **GRILLS**



## PRESTIGE PRO<sup>®</sup>825

#### BIPR0825RBI

Available in Propane BIPR0825RBIPSS-3 and Natural Gas BIPR0825RBINSS-3

106,000 BTU's 4 Stainless Steel Main Burners 2 Infrared Bottom Burners 1 Infrared Rear Burner 1 Stainless Steel Smoker Tray Burner 1 Stainless Steel Warming Burner Total Cooking Area: 1245 in<sup>2</sup> (8140 cm<sup>2</sup>)

Cart model available



Smoker Tray

gas tube burner

Integrated **Wood Chip** 

The smoker tray pulls out

and is lit with a dedicated




arill marks



#### Infrared SIZZLE ZONE Bottom Burners Produce intense heat for even searing and perfect

#### Rear Infrared Rotisserie Burner Is perfect for creating meals with the included rotisserie kit and four forks



# PRESTIGE PRO<sup>®</sup>665

#### BIPR0665RB

Available in Propane BIPR0665RBPSS-3 and Natural Gas BIPR0665RBNSS-3

86,000 BTU's 5 Stainless Steel Main Burners 1 Infrared Rear Burner 1 Stainless Steel Smoker Tray Burner Total Cooking Area: 1000 in<sup>2</sup> (6510 cm<sup>2</sup>)

Cart model available






The smoker tray pulls out and is lit with a dedicated gas tube burner



Rear Infrared Rotisserie Burner

Is perfect for creating meals with the included rotisserie kit and four forks



## PRESTIGE<sup>TT</sup> PRO 500 BIPR0500RB

Available in Propane BIPR0500RBPSS-3 and Natural Gas BIPR0500RBNSS-3

66,000 BTU's 4 Stainless Steel Main Burners 1 Infrared Rear Burner Total Cooking Area: 760 in<sup>2</sup> (4880 cm<sup>2</sup>)

Cart model available



Rear **Infrared Rotisserie** Burner Is perfect for creating meals with the included rotisserie kit

and four forks

### PRESTIGE<sup>®</sup> 500 BIP500RB

Available in Propane BIP500RBPSS-3 and Natural Gas BIP500RBNSS-3

66,000 BTU's 4 Stainless Steel Main Burners 1 Infrared Rear Burner Total Cooking Area: 760 in<sup>2</sup> (4880 cm<sup>2</sup>)

Cart model available





Rear Infrared Rotisserie Burner Is perfect for creating meals with the included rotisserie kit and two forks

# **700 & 500 SERIES** BIG44, BIG38, BIG32 & BI32

Made with 304 grade stainless steel and featuring seamless installation, the hub of your outdoor kitchen is as tough as it is beautiful. Stylish longevity, unparalleled performance.








NIGHT LIGHT Control Instant JETFIRE Ignition Knobs with SafetyGlo Easy to use ignition system The control knobs with S shoots a jet flame to light each turn red when a burner is in use gas burner individually for (700 Series Only) quick start-ups 9.5mm Shot Blasted Stainless Rear Infrared Rotisserie Steel Iconic WAVE Cooking Grids Burner Commercial quality rotisserie kit and forks utilizing the Contour design and construction rear infrared burner (700 Series Only) ensures consistent cooking (7.5mm on 500 Series) **Dual Position** Warming Racks provide added space for warming, The multi-level set up creates toasting or baking even heat distribution and (Two included on BIG44) protects the burners (700 Series only) Temperature Gauge With Smoke 304 Stainless Steel and Sear Range Construction with brushed Accurately measures the stainless steel trim for temperature of your grill for optimal seamless design temperature control Trimless Design for Seamless Installation Built-in Integrated Rotisserie Kit Storage On-hand for trim for better tolerance with easy access for convenient cut-outs and no modifications to rotisserie cooking

create a trimless design

# 700 & 500 SERIES GRILLS




#### BUILT-IN 700 SERIES 44" **BIG44RB**

Available in Propane BIG44RBPSS and Natural Gas BIG44RBNSS

108,000 BTU's 6 Stainless Steel Main Burners 2 Infrared Rear Burners Two Dual Position warming racks Total Cooking Area: 1100 in<sup>2</sup> (7090 cm<sup>2</sup>)



Rear Infrared Rotisserie Burner Is perfect for creating meals with the included rotisserie kit and four forks




#### **BUILT-IN 700 SERIES 38" BIG38RB**

Available in Propane BIG38RBPSS and Natural Gas BIG38RBNSS

78,000 BTU's 5 Stainless Steel Main Burners 1 Infrared Rear Burner Total Cooking Area: 945 in<sup>2</sup> (6095cm<sup>2</sup>)



Rear Infrared Rotisserie Burner Is perfect for creating meals with the included rotisserie kit and two forks



# **BIG32RB**

60,000 BTU's 4 Stainless Steel Main Burners 1 Infrared Rear Burner




Rear Infrared Rotisserie Burner Is perfect for creating meals with the included rotisserie kit and two forks

# BUILT-IN 700 SERIES 32"

Available in Propane BIG32RBPSS and Natural Gas BIG32RBNSS

Total Cooking Area: 785 in<sup>2</sup> (3385 cm<sup>2</sup>)




### **BUILT-IN 500 SERIES 32" BI32**

Available in Propane BI32PSS and Natural Gas BI32NSS

48,000 BTU's 4 Stainless Steel Main Burners 7.5 mm Stainless Steel Iconic WAVE™ Cooking Grids Total Cooking Area: 785 in<sup>2</sup> (3385 cm<sup>2</sup>)

# **BUILT-IN BURNERS**




#### **BUILT-IN 700 SERIES 18" DUAL INFRARED** BURNER

#### **BIB18IR**

Available in Propane BIB18IRPSS and Natural Gas BIB18IRNSS

#### 30.000 BTU's

Infrared SIZZLE ZONE Cooking Area: 17.5" x 18" Stainless Steel Protective Cover 9.5 mm Shot-blasted Stainless Steel **Iconic WAVE**<sup>\*</sup> cooking grids



#### **BUILT-IN 700 SERIES 18" POWER** BURNER BIB18PB


Available in Propane BIB18PBPSS and Natural Gas BIB18PBNSS

60.000 BTU's Inner ring burner: 25,000 BTU's Outer ring burner: 35.000 BTU's Dual Ring Range Burner for two-setting heat control Cooking Area: 17.5" x 18" Stainless Steel Protective Cover 9.5 mm Stainless Steel Rod cooking grid and features removable center ring for wok cooking

#### **BUILT-IN 700 SERIES 18" DUAL RANGE** BURNER BIB18RT

Available in Propane BIB18RTPSS and Natural Gas BIB18RTNSS

30.000 BTU's Dual Range Burners Cooking Area: 17.5" x 18" Stainless Steel Protective Cover 9.5 mm Shot-blasted Stainless Steel **Iconic WAVE**<sup>®</sup> cooking grids



#### **BUILT-IN 700 SERIES** 12" INLINE DUAL **RANGE BURNER** BIB12RT

Available in Propane BIB12RTPSS and Natural Gas BIB12RTNSS

30.000 BTU's Inline Dual Range Burners Cooking Area: 11.5" x 18" Stainless Steel Protective Cover 9.5 mm Shot-blasted Stainless Steel Iconic WAVE<sup>\*</sup> cooking grids


# **BIB10IR**

and Natural Gas BIB10IRNSS

10.000 BTU's Infrared SIZZLE ZONE Cooking Area: 9" x 10.5"

#### FINDING THE PERFECT STEAK.

When buying a large steak, choose one that has a uniform thickness of about 1½". Buy a top quality cut that is well marbled to ensure tenderness. The better the quality of beef, the tastier your steak will be. For a quick sauce, jazz up store-bought BBQ sauce by adding chopped chilies, a little Worcestershire sauce, a splash of vinegar, some chopped fresh onions or garlic, or get creative.



#### **BUILT-IN 700 SERIES 10" SINGLE INFRARED DROP-IN BURNER**

Available in Propane BIB10IRPSS

Stainless Steel Protective Cover 7.5 mm Shot-blasted Stainless Steel **Iconic WAVE**<sup>\*</sup> cooking grids

#### **BUILT-IN 700 SERIES 10" SINGLE RANGE DROP-IN BURNER BIB10RT**

Available in Propane BIB10RTPSS and Natural Gas BIB10RTNSS

10.000 BTU's Single Range Burner Cooking Area: 9" x 10.5" Stainless Steel Protective Cover 7.5 mm Shot-blasted Stainless Steel **Iconic WAVE**<sup>•</sup> cooking grids

#### **BUILT-IN 500** SERIES12" INLINE **DUAL RANGE BURNER** BI12RT

Available in Propane BI12RTPSS and Natural Gas BI12RTNSS

30.000 BTU's Dual Inline Range Burners Cooking Area: 11.75" x 18" Stainless Steel Protective Cover 7.5 mm Shot-blasted Stainless Steel Iconic WAVE<sup>•</sup> cooking grids


#### **BUILT-IN 500 SERIES 10" SINGLE RANGE BURNER**

#### **BI10RT**

Available in Propane BI10RTPSS and Natural Gas BI10RTNSS

10.000 BTU's Single Range Burner Cooking Area: 9" x 10.5" Stainless Steel Protective Cover 7.5 mm Shot-blasted Stainless Steel **Iconic WAVE**<sup>\*</sup> cooking grids

NOTE: To provide power to the 700 Series Burner NIGHT LIGHT control knobs N370-1091-SER - Power Supply Kit is required when a Built-in 700 Series burner is installed without connecting to a Built-in 700 Series Grill. N750-0087 - 3ft Extension Wire is required if a Built-in 700 Series burner is installed beyond 3ft of a Built-in 700 Series Grill.



Each is constructed of 304 grade stainless steel and feature integrated balancing brackets.

#### Napoleon has a vast offering of Built-in components to customize your grill island.

Many options of door and drawer components propane tank slider kits and zero clearance liners. The sleek stainless steel components complement any design.

- » Soft-closing cabinet doors and drawers
- » Seamless trim around all components provides flawless finish
- » Versatile solutions for endless design opportunities
- » Anodized aluminum handles

BI-4224-1D1W shown: 42" x 24" large door & waste bin drawer and paper towel holder with Napoleon stamp detail inside components

# OASIS<sup>™</sup> MODULAR ISLANDS

Choosing your configuration possibilities

# Select your Grill

Choose from Napoleon's line of grills ranging in sizes and features. Feed a crowd of up to 52 people with the Prestige PRO<sup>™</sup> 825 boasting a wide range of cooking methods from rotisserie grilling, smoking, and infrared grilling. If you're looking for something more economical, try the Built-in PRO<sup>™</sup> 500 Grill with four main burners and a cooking area that feeds up to 31 people.

# Select your Shape with Cabinets

Napoleon makes it easy with four configuration package options; the 100, 200, 300, and 400. You just have to select the desired cabinets starting with the under grill cabinet for your selected grill, and then the remaining cabinets. The 100 and 200 packages consist of 3 cabinets each, the 300 and 400 consist of 5 cabinets each. Remember that configuration possibilities are endless so you can add as many cabinets as needed to complete the outdoor oasis of your dreams.



To complete your outdoor oasis, you will need a finishing countertop. Consider stylish yet durable materials like granite or other stone that will hold up to harsh outdoor elements. Napoleon does not provide countertops so refer to your local authorized Napoleon dealer for assistance and inspiration.


Please use manual to properly assemble your built-in grill. Refer to the main manual for operating, cleaning, and maintenance instructions. This grill is designed for non-combustible enclosures only, and must be installed and serviced by a qualified installer to local codes. Drawings for reference only. Minimum 6" clearance required between grill and other appliance. Specifications subject to change without notice.

\* Additional clearance may be required for openings. See owners manual

#### LATE NIGHT ENTERTAINING


Being the biggest fans of BBQ, Napoleon feels you should always be able to enjoy your favorite grilled meal and we have developed technology that makes every meal better and more easily prepared. You can entertain into the late hours with features such as interior grill lights and NIGHT LIGHT<sup>™</sup> control knobs that illuminate for easy grilling and food preparation. Wishing you many unforgettable meals – grilled to perfection.

THE NAPOLEON OASIS MODULAR ISLAND SERIES HAVE BEEN DEVELOPED WITH VERSATILITY IN MIND.




#### PERSONALIZE YOUR OUTDOOR LIVING SPACE WITH THE LUXURIOUS OASIS" MODULAR ISLANDS

Choose the modules that fit your lifestyle and your budget. The cabinets can be assembled in virtually any combination to suit your individual needs. All cabinets are 35 ½" tall and 24" deep with 4 leveling feet for easy adjustment on any surface. The OASIS" OUTDOOR MODULAR ISLAND series can be assembled against any non-combustible wall of your home or as a standalone island.



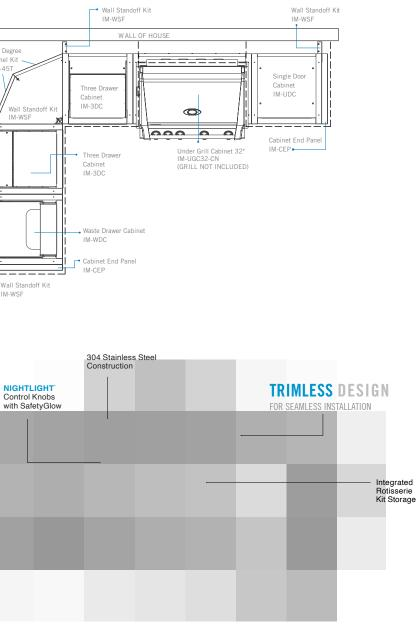
# OASIS<sup>™</sup> MODULAR ISLAND COMPONENTS



The countertop\* material must be non-combustible if a grill is to be installed into it. They can be ordered in advance by drawing out the floor plan of how the cabinets will be situated and adding up the width measurements, allowing 1-2" of countertop overhang. Most countertop manufacturers are willing to come and take measurements after assembly of the cabinets is complete to ensure a perfect fit. For best results the countertop thickness should be between 3/" to 1 1/2" thick. The built-in grill comes with stainless steel brackets and hardware that allow the unit to rest on the countertop above the corresponding island cabinet for that unit. Granite is an excellent choice of countertop materials. Decorative countertops made of ceramic tile set on top of cement tiling board can be selected to match your surrounding backyard furniture color. \*Countertops must be ordered and supplied locally by the homeowner.

18

# PLAN YOUR OASIS



# THE MOST VERSATILE **COOKING STYLES AVAILABLE**



#### **DIRECT COOKING VS. INDIRECT COOKING**

irect Cooking This method of cooking places the food Rotisserie Cooking uses a rod to slowly rotate the right above the lit burners "GRILLING" style. The direct heat from food while it is roasted. This method allows the food to self-baste the flame quickly cooks the outside of the food, which is perfect for as drippings hold to the surface by the rotating motion, sealing in searing steaks, other meats and vegetables. Keeping the lid down the juices while browning the outside. Use the rotisserie method of reduces the cooking time and cooks through to the center faster than cooking for large cuts of meat like roasts, poultry or legs of lamb. with the lid up. Anything that is less than two inches in thickness There are so many advantages to rotisserie cooking at it requires should be cooked by direct grilling. These are foods that generally much less attention than other cooking methods, and meats are cook quickly and benefit from the fast cooking of a hot grill. Front generally juicier, self-basted and slow roasted. The rear rotisserie to back burners were designed for precise heat control, allowing for burner is a nice feature because it automatically sets you up for independent use of each cooking zone.

ndirect Cooking Indirect grilling is similar to baking. Infrared Bottom Burner Cooking Do you

the flame. This can be achieved by only igniting some of the sears the meat, locking in the juices. Larger cuts of meat may be burners - light one side on high and cook the food on the other. moved to the side of the grill to continue cooking. The food will cook more evenly as it is not exposed to direct heat from the burners. This is an excellent way to cook tough cuts of meat, like brisket and ribs, that require long, slow cooking at a Smoking Place wet wood chips into the smoker tube and cooking method gives great results every time. There is little need may be added several times during the cooking process. to turn the food. You can place the food directly on the grids or in a cooking pan.

Charcoal Cooking Unique to Napoleon! Optional charcoal trays give you the freedom to switch from gas to charcoal with relative ease. With charcoal you can utilize indirect cooking as well as direct cooking.

direct, even heating.

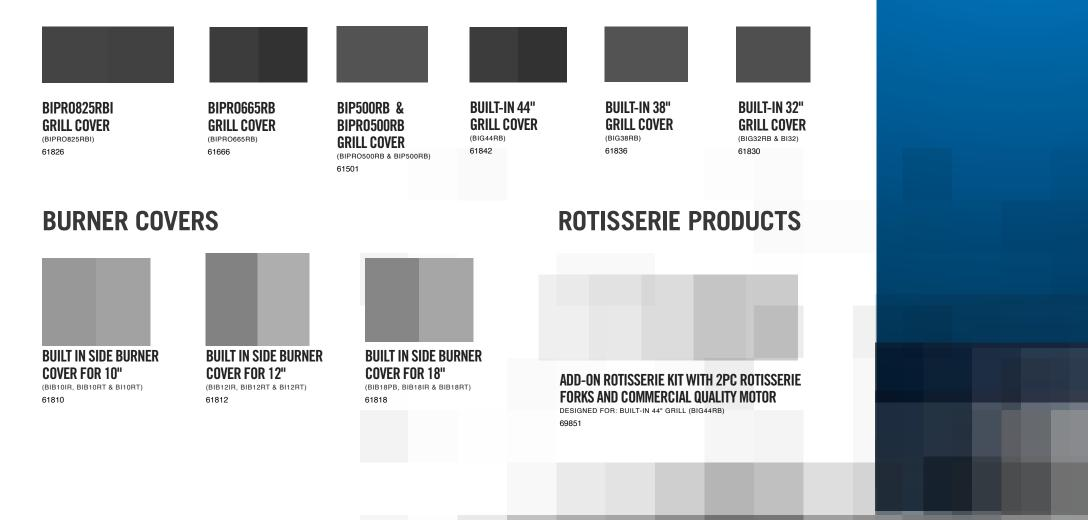
The food is placed above the unlit burner instead of directly over want to make the perfect steak? The intense 1800° heat instantly

low or moderate heat. Indirect grilling allows you to work over a place over the left burner, then turn the burner on. Place your meat more moderate temperature (275° to 350°) and makes it easy to over the right burner, but do not turn on that burner. You are using introduce a smoker pipe for extra flavor. For chicken, game, turkey, the indirect cooking method. Smoke the meat for several hours roasts, ham, vegetables, bread or combinations, the indirect under a closed lid. To achieve maximum flavor, fresh wood chips

# **ESSENTIAL ACCESSORIES**

New accessories and compatible products designed for the New Built-in 700 & 500 Series

### **GRILL COVERS**




67013

67732

# **COMPATIBLE ACCESSORIES**


✓ Outdoor cooking accessories that fit all Built-In Series Grills



# **SPECIFICATIONS**

DOORS, DRAWERS & ACCESSORIES (opening size for installation)	Part Number	Width in. (cm)	Depth in. (cm)	Height in. (cm)
18" x 8" Single Drawer	BI-1808-1DR	18 5⁄8 (47)	22 ¾ (58)	8 ¾ (22)
18" x 16" Single Drawer	BI-1816-1DR	18 5/8 (47)	22 ¾ (58)	16 ¾ (43)
18" x 16" Double Drawer	BI-1816-2DR	18 5/8 (47)	22 ¾ (58)	16 ¾ (43)
18" x 24" Reversible Single Door	BI-1824-1D	18 5/8 (47)	3 (8)	24 ¾ (63)
18" x 24" Waste Bin Drawer	BI-1824-1W	18 5/8 (47)	22 ¾ (58)	24 ¾ (63)
18" x 24" Double Drawer	BI-1824-2DR	18 5/8 (47)	22 ¾ (58)	24 ¾ (63)
18" x 24" Triple Drawer	BI-1824-3DR	18 5/8 (47)	22 ¾ (58)	24 ¾ (63)
Beverage Center	BI-2418-BEV	24" (61)	18 (46)	10 ½ (27)
30" x 24" Double Door	BI-3024-2D	30 ½ (77)	3 (8)	24 ¾ (63)
36" x 16" Double Door	BI-3616-2D	36 ½ (93)	3 (8)	16 ¾ (43)
30" x 16" Double Door	BI-3016-2D	30 1/2 (78)	3 (8)	16 3/4 (43)
36" x 16" Single Door & Double Drawer	BI-3616-1D2DR	36 1/2(93)	22 3/4 (58)	16 3/4 (43)
36" x 24" Door & Waste Bin Combo	BI-3624-1D1W	36 ½ (93)	22 ¾ (58)	24 ¾ (63)
36" x 24" Door & Double Drawer Combo	BI-3624-1D2DR	36 ½ (93)	22 ¾ (58)	24 ¾ (63)
36" x 24" Door & Triple Drawer Combo	BI-3624-1D3DR	36 ½ (93)	22 ¾ (58)	24 ¾ (63)
36" x 24 Double Door	BI-3624-2D	36 ½ (93)	3 (8)	24 ¾ (63)
42" x 8" Single Drawer	BI-4208-1DR	42 ½ (108)	22 ¾ (58)	8 ¾ (22)
42" x 16" Double Door	BI-4216-2D	42 1/2 (108)	3 (8)	16 3/4 (43)
42" X 16" Single Door & Double Drawer	BI-4216-1D2DR	42 1/2 (108)	22 3/4 (58)	16 3/4 (43)
42" x 24" Door & Waste Bin Combo	BI-4224-1D1W	42 ½ (108)	22 ¾ (58)	24 ¾ (63)
42" x 24" Door & Double Drawer Combo	BI-4224-1D2DR	42 ½ (108)	22 ¾ (58)	24 ¾ (63)
42" x 24" Door & Triple Drawer Combo	BI-4224-1D3DR	42 ½ (108)	22 ¾ (58)	24 ¾ (63)
33" x 23" Zero Clearance Liner	BI-3323-ZCL	32 7/8 (83.5)	22 9/16 (57)	9 1/16 (23)
46" Zero Clearance Liner	BI-4823-ZCL	46 (117)	21 3/8 (54)	10 3/8 (26)
40" Zero Clearance Liner	BI-4223-ZCL	40 (101)	21 3/8 (54)	10 3/8 (26)
34" Zero Clearance Liner	BI-3623-ZCL	34 (86)	21 3/8 (54)	10 3/8 (26)
22" Zero Clearance Liner	BI-2423-ZCL	22 (56)	21 3/8 (54)	10 3/8 (26)
Slide Out Propane Tank Kit	BI-TSK	15 (38)	20 (51)	24 (61)
OASIS" MODULAR COMPONENTS	Part Number	Width in. (cm)	Depth in. (cm)	Height in. (cm)
Under Grill Cabinet - 825 series	IM-UGC825-CN	55 (139)	24 (61)	35 ½ (90)
Under Grill Cabinet - 665 series	IM-UGC665-CN	40 ½ (103)	24 (61)	35 ½ (90)
Under Grill Cabinet - 500 series	IM-UGC500-CN	34 34 (88)	24 (61)	35 ½ (90)
Under Grill Cabinet - 500 Series BIG 44RB	IM-UGC500-CN	46 34 (114)	24 (61)	35 ½ (90)
Under Grill Cabinet - 700 Series BIG38RB	IM-UGC38-CN	40 3/4 (114)	24 (61)	35 ½ (90)
Under Grill Cabinet - 700 Series BIG32RB / BIG32	IM-UCG32-CN	34.75 (88)	24 (61)	35 ½ (90)
Under Grill Cabinet BIB18RT / BIB18IR / BIB18PB	IM-UGC18-CN	24 (61)	24 (61)	35 1/2 (90)
	IIVI-UGC18-CIN	24 (01)	24 (01)	30 1/2 (90)

## **NAPOLEON** CELEBRATING OVER 40 YEARS OF HOME COMFORT PRODUCTS





napoleon.com

24 Napoleon Road, Barrie, Ontario, Canada L4M 0G8 103 Miller Drive, Crittenden, Kentucky, USA 41030 7200 Trans Canada Highway, Montreal, Quebec, Canada H4T 1A3

PHONE: 1-888-721-8324 EMAIL: grills@napoleon.com

Approved by Intertek Testing Services to standards in the USA and Canada: ANSI Z21.58 / CSA 1.6 - Outdoor Cooking Gas Appliances. All specifications and designs are subject to change without prior notice due to ongoing product improvements. Consult your owner's manual for complete installation and operating instructions and check all local and national Building Codes and Regulations. Not all features available on all models. Napoleon is a registered trademark of Wolf Steel Group Inc. Images and colors may not be exactly as shown.

#### Authorized Dealer

