30" Electric Slide-in Range

General Properties

800 Series - Stainless Steel HEI8056U





HEI8056U Stainless Steel

Also available in:

Black HEI8046U Stainless Steel

The newly designed full-depth electric slide-in range fits into any freestanding range cutout, and offers a flush built-in look.

Features & Benefits

The Bosch slide-in range fits in any freestanding range cutout.

Cook with a 6" or a 9" element.

At 4.6 cu. ft., a large oven capacity accommodates most pots and pans.

Convection Pro combines a third heating element with a back fan for even browning and time savings by using multiple racks at one time.

The warming drawer keeps everything you cook warm and ready to serve.

General Properties			
Cooking modes	Bake, Variable Broil (hi & low), Roast, Warm, Proof Dough, Convection Bake, Convection Broil, Convection Roast, Convection Multi-Rack, Convection Conversion, Pizza, Fast Preheat, Sabbath		
Cleaning type		Self clean	
Knob material		Metal	
Interior light		1	
Kitchen timer		Yes	
Drawer type		Warming drawer	
Oven Performance			
Bake / broil element watts		2,400 / 3,800 W	
Convection element watts		2,000 W	
Element Performance			
Total cooktop elements		5	
Power of front left element watts		1,400 / 3,000 W	
Power of back left element watts		1,200 W	
Power of center element watts		100 W	
Power of back right element watts		1,200 W	
Power of front right element watts		1,100 / 3,200 W	
Element Size			
Dimension of front left heating element		6" / 9"	
Dimension of back left heating element		6"	
Dimension of center heating element		6"	
Dimension of back right heating element		6"	
Dimension of front right heating element		9.5"	

Technical Details		
Watts	11,300 / 14,800 W	
Circuit breaker	40 or 50 A*	
Volts	208 V / 240 V	
Frequency	60 Hz	
Plug type / Cord length	Fixed connection (no plug)	
Energy source	Electric	
Dimensions & Weight		
Overall appliance dimensions (HxWxD)	36 1/2"-38" x 31 1/2" x 28 7/8"	
Required cutout size (HxWxD)	35 1/2"-37" x 30" x 25"	
Adjustable range height	1 1/2"	
Oven cavity size	4.6 cu. ft.	
Overall oven interior dimensions (HxWxD)	17 13/16" x 24 1/8" x 18"	
Usable oven interior dimensions (HxWxD)	12 5/16" x 23 1/4" x 15 1/4"	
Net weight	229 lbs	
Accessories-Included		

Use and care manual, installation guide, 3 standard racks

Accessories-Optional



HEZTR301 30" Telescopic rack



4" Low backguard (stainless steel)



*Varies by location, check local code

Accessories: To purchase Bosch accessories, cleaners & parts please visit www.bosch-home.com/us/store or call 1-800-944-2904 (Mon to Fri 5 am to 6 pm PST, Sat 6 am to 3 pm PST).

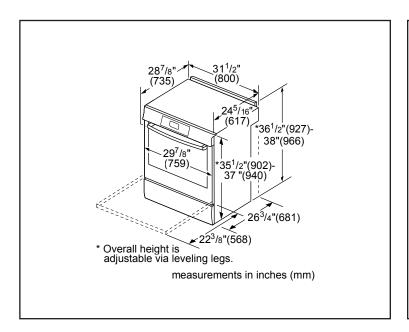
Notes: All height, width and depth dimensions are shown in inches. BSH reserves the absolute and unrestricted right to change product materials and specifications, at any time, without notice. Consult the product's installation instructions for final dimensional data and other details prior to making cutout.

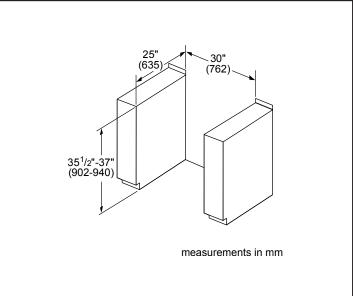
30" Electric Slide-in Range

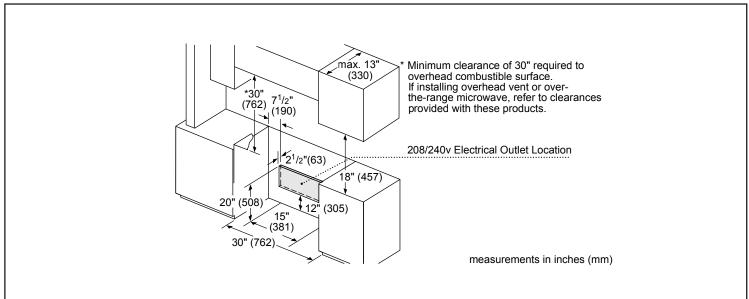
800 Series - Stainless Steel HEI8056U



Installation Details







Accessories: To purchase Bosch accessories, cleaners & parts please visit www.bosch-home.com/us/store or call 1-800-944-2904 (Mon to Fri 5 am to 6 pm PST, Sat 6 am to 3 pm PST).

Notes: All height, width and depth dimensions are shown in inches. BSH reserves the absolute and unrestricted right to change product materials and specifications, at any time, without notice. Consult the product's installation instructions for final dimensional data and other details prior to making cutout.

Warranties: Please see Use & Care manual or Bosch website for statement of limited warranty.